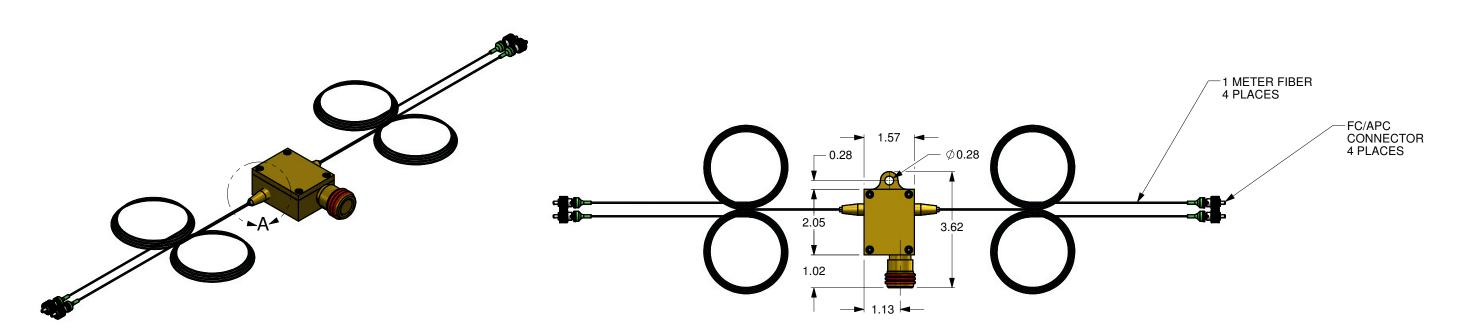
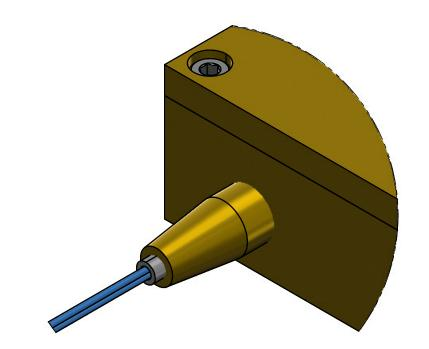
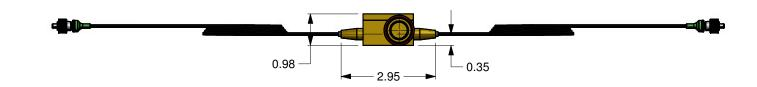


 \triangleleft

4000-0553







DETAIL A

NOTE:

THIS DRAWING IS INTENDED TO BE REPRESENTATIVE OF A TYPICAL PRODUCT. ACTUAL DIMENSIONS FOR SPECIFIC PRODUCTS MAY DIFFER FROM WHAT IS SHOWN, AND ARE SUBJECT TO CHANGE WITHOUT NOTICE. CONTACT OZ OPTICS FOR SPECIFICATIONS FOR ORDER.

		Α	N/A	ORIGINAL ISSUE					6-JUL-2021
ALL DIMENSIONS ARE IN INCHES		REV.	ECR REF#	DESCRIPTION					DATE
P. Summers CHECKED BY:	DATE: 9/15/2021 DATE:	UNLESS NOTED OTHERWISE, DIMENSIONS ARE IN INCHES, MILLIMETERS ARE IN SQUARE BRACKETS, AND TOLERANCES APPLY AS SHOWN BELOW. INCHES			OLOPTICS 219 WESTBROOK ROA OTTAWA, ONTARIO CANADA KOA 1LO				
M/S CHECKED BY:	DATE:	BASIC DIMENSION BELOW 4 OVER 4		.XXX ±.005 ±.01	MITED	JE UPUUD.	ozoptics.com	67222	
APVD BY:	DATE:	BASIC DIMENSION BELOW 101.6	DEC .X	DIMAL PLACES .XX	DESC.	VARIABLE BEAM SPLITTER			
PROJECTION:		OVER 101.6 ±.50 ±.20 ANGULAR DIMENSIONS BASIC		PART NO.				REV	
CONFIDENTIAL THIS PRINT IS THE EXCLUSIVE PROPERTY OF OZ OPTICS AND MUST BETURNED UPON REQUEST. UNAUTHORIZED USE, MANUFACTURE OR REPRODUCTION IN WHOLE OR IN PART IS PROHIBITED.		DIMENSION ALL ANGLES	X ±2.5	* ±0.5*	`	/BS-22-633-4/125-P	?-3A3A3A3A-1-1		Α
		SURFACE	MILL 125u		SIZE: B	^{DWG.#} 4000-0553	SHEET 1 OF 1	SCALE:	1:3